

International Journal of <u>Homoeopathic Scienc</u>es

E-ISSN: 2616-4493 P-ISSN: 2616-4485 www.homoeopathicjournal.com IJHS 2023; 7(2): 363-369

Received: 28-02-2023 Accepted: 29-03-2023

Dr. Divya Yadav

Department of Materia Medica, NHMC, Lucknow, Uttar Pradesh, India

Dr. Neha Pandev

Department of Organon of Medicine and Homoeopathic Philosophy, Bakson Homoeopathic Medical College, Greater Noida, Uttar Pradesh, India

Dr. Seema Yadav

Department of Organon of Medicine and Homoeopathic Philosophy, NHMC, Lucknow, Uttar Pradesh, India

Treating male reproductive disease with homoeopathy

Dr. Divya Yadav, Dr. Neha Pandey and Dr. Seema Yadav

DOI: https://doi.org/10.33545/26164485.2023.v7.i2f.854

Abstract

Male reproductive disease are the diseases that affect the male reproductive system. There is rise in the number of patients of infertility and increasing male reproductive system abnormalities such as cryptorchidism, germ cell tumor from all over the world. In recent years, number of cases of male reproductive diseases have increased. They are principally found to be associated with life style and environment factors. Various Assisted Reproductive Technologies like IVF, IUI have been introduced to solve the problem, but common people cannot afford the cost of such procedures. With the modification in diet, living and working environment, lifestyle associated disease could be best controlled. Homoeopathy has the potential to play a significant role in the treatment of male reproductive diseases. It is a cost effective and safer system of medicine for various diseases including male reproductive diseases.

Keywords: Male reproductive disease, homoeopathy, Psora, miasm

Introduction

Male reproductive system is a collection of organs that primarily take part in reproduction. The male reproductive organs are the penis, testicles, epididymis, vas deferens and prostate gland. Male reproductive system diseases can interfere with growth and development, puberty, sexual intercourse and mental health. Reproductive health refers to a state of complete physical, social and mental wellbeing not only the absence of disease related to reproductive system and to its functions [1]. Male reproductive health is under the influence of various endogenous and exogenous factors. There is an association between male reproductive health and overall health. Associated significant health condition include Diabetes mellitus, metabolic disorders and cardiovascular disease.

There are reports of an increasing incidence of congenital malformation of the male reproductive tract, such as hypospadias and cryptorchidism ^[2] and of an increasing trend of testicular cancer ^[3].

Male reproductive health challenges also include Phimosis, cryptorchidism, genital ulcers, testicular cancer, and sexually transmitted disease.

Male factor as a cause of infertility occurs in one third of couples [4]. WHO has introduced infertility as a worldwide reproductive health issue? Factors that are contributing to the male infertility are as follows:

- Disorder of spermatogenesis-50%.
- Obstruction of the efferent ducts-30%.
- Disorders of sperm motility-15%.
- Sexual dysfunction.
- Unexplained-15%.

Many male reproductive system problems are infrequently identified in general practice as they are perceived as embarrassing.

Corresponding Author: Dr. Divya Yadav Department of Materia Medica, NHMC, Lucknow, Uttar Pradesh, India

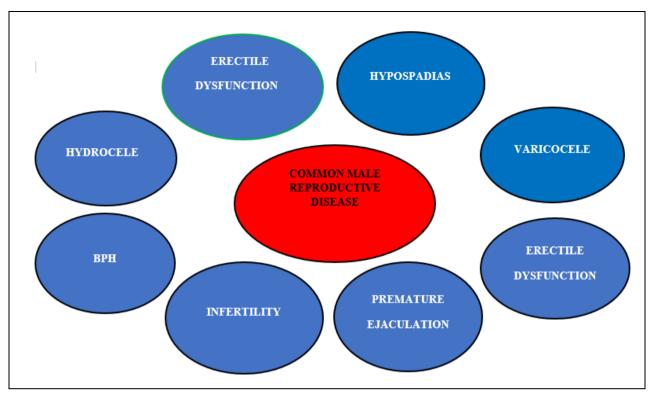


Fig 1: Common male reproductive disease

Psoric manifestations of Male Reproductive Diseases are as follows $^{[5]}$

- Constant dripping of the prostatic fluid. Discharge of prostatic fluid after a difficult stool and after urination.
- 2. Nocturnal emissions too frequent, one, two or three times a week or even every night.
- 3. Nocturnal emission immediately attended by evil consequences like dimness of the thinking power, diminished vividness of the imagination, want of thinking power, Gloominess, depression, melancholy, weakness of vision as well as digestion, rush of blood to head and towards the anus etc.
- 4. Involuntary loss of semen in daytime with little excitation often occurs even without erection.
- 5. Absence of complete erection, even with the most voluptuous excitement.
- 6. Painful twitching in the muscles of the penis.
- 7. Pain as if there is contusion in the testicle.
- 8. Dwindling, disappearance and diminution of one or both testicles.
- 9. Enlargement and Induration of the prostatic gland.
- 10. Itching of the scrotum. Sometime pimples and scabs may be present on scrotum.
- 11. Chronic swelling of one or both of the testicles with accumulation of water in the tunica vaginalis of the testicles (hydrocele)
- 12. Even with a proper erection, semen is not discharged during a long- continued coition. It passes off afterward at night or with the urine.
- 13. Drawing pain in the testicle.

Impotency is psoric in origin, according to Hahnemann sir. It can be cured by the employment of antisporic medicines more suitable for this miasm. In the aphorism 80, it is written that the producer of innumerable, forms of disease is the monstrous internal chronic miasm -the psora⁶.Nervous debility, imbecility, madness, mania,

melancholia, hysteria, hypochondriasis, epilepsy and convulsions of all sorts, softening of the bones (rachitis), caries, cancer, scoliosis and kyphosis, dropsy, amenorrhea, hemorrhage from the lungs, nose, stomach, bladder and womb, of impotence and barrenness, of megrim, deafness, cataract, amaurosis, urinary calculus, paralysis, defects of the senses and pains of thousands of kinds are the manifestation of psora. Psora is the only real fundamental cause and producer of innumerable diseases.

Hahnemann sir has suggested that those whose sexual powers are low should avoid eating young chickens and eggs. They should avoid the spice of vanilla and of truffles and cavaire as they are palliative so hinder a cure.

Explanatory case: A male, 34 year old, employed as a constable in police visited NHMC, Lucknow OPD with the complain of premature ejaculation, severe oligospermia and asthenospermia on 23/12/2022.

Chief complaints

- Infertility Married for 7 years. All the reports of wife were normal.
- 2. Premature ejaculation.
- 3. Severe oligoasthenospermia.

He was advised to come with new semen analysis report.

Semen analysis report dated 27 dec 22

- Ph-8.
- Total motality-30%.
- Sperm count = 15 million per milliliter.
- Ejaculatory volume = 1ml.
- There was a chronic history of alcoholism and tobacco chewing from 2014 to 2021. He had stopped tobacco chewing since 2021.

Past History

Jaundice with raised alkaline phosphatase level in 2017.

• Recurrency of boils in childhood.

Physical Generals

- Built-Average.
- Appetite- normal.
- Thirst- thirsty.
- Thermal-Hot.
- Desire- Sweet.
- Stool- NAD.
- Urine-NAD.
- Sleep- 6 hours, sound sleep.
- Dreams- not remembered.

Mental Generals

Anger and irritability on trifles. Urge to hit whenever he is angry. Sometime hits the other person. Anger is quickly followed by quick repentance. Suspicious especially for his wife that she is having affair with someone in her office.

Physical make-up of the patient: Patient was of average height (5'6), average built (weight 65 kg), fair complexion.

Totality of symptoms

- 1. Addiction of alcohol
- 2. Easily angered followed by repentance
- 3. Suspicious for wife

4. Premature Ejaculation

Repertory selection: Repertorium Homeopathicum Syntheticum (edition 9.1) by Frederik Schroyens.

Repertorial totality [6]

- 1. Mind-alcoholism.
- 2. Mind- anger- alternating with repentance; quick.
- 3. Mind-suspicious.
- 4. Male genitalia/sex-ejaculation quick too.

Table 1: Repertorial analysis

Medicine	Marks secured	No of rubrics covered
Sulphur	9	4
Lycopodium	9	3
China	6	3
Graphite's	6	3


On reportorial analysis, it was found that *Sulphur* covered all rubrics followed by *Lycopodium*, *China*, *Graphites*

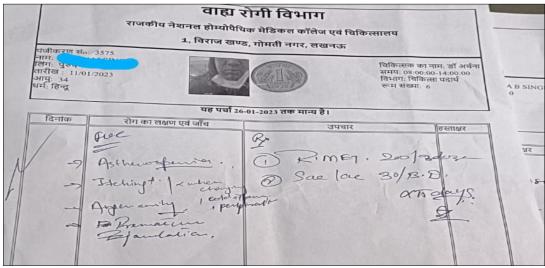
Prescription on 28-12-22


Sulphur 200 OD/3 Days with placebo 30/BD for 15 days was prescribed. *Sulphur* was prescribed because after repertorization, it covered all the symptoms with the highest grade.

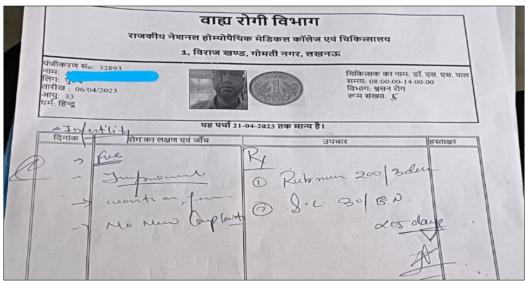
			* # 1911 C	<u>80</u>)
MIND				_
1 MIND - A	СОНО	LISM		©
2 MIND - A			ating with	©
3 MIND - S	USPICI	ous		3
MALE GENITAL	IA/SEX			
4 MALE GE quick, too	ENITALI	A/SEX	- EJACUL	3
Remedies	ΣSym	∑Deg	Symptoms	
Remedies	ΣSym 4	ΣDeg	Symptoms 1, 2, 3, 4	
		1900 (1900 1900 190 0 1 0		
sulph.	4	9	1, 2, 3, 4	
sulph. lyc.	4 3	9	1, 2, 3, 4 1, 3, 4	
sulph. lyc. chin.	4 3 3	9 9 6	1, 2, 3, 4 1, 3, 4 1, 3, 4	
sulph. lyc. chin. graph.	4 3 3 3	9 9 6 6	1, 2, 3, 4 1, 3, 4 1, 3, 4 1, 3, 4	
sulph. lyc. chin. graph. nat-c.	4 3 3 3 3	9 9 6 6	1, 2, 3, 4 1, 3, 4 1, 3, 4 1, 3, 4	
sulph. lyc. chin. graph. nat-c. phos.	4 3 3 3 3 3	9 9 6 6 6	1, 2, 3, 4 1, 3, 4 1, 3, 4 1, 3, 4 1, 3, 4	

bar-c.	3	5	1, 3, 4
calc.	3	5	1, 3, 4
carb-v.	3	5	1, 3, 4
nat-m.	3	5	1, 3, 4
nux-v.	3	5	1, 3, 4
sul-ac.	3	5	1, 3, 4
arn.	3	4	1, 3, 4
borx.	3	4	1, 3, 4
carbn-s.	3	4	1, 3, 4
con.	3	4	1, 3, 4
merc.	3	4	1, 3, 4
ph-ac.	3	4	1, 3, 4
plat.	3	4	1, 3, 4
staph.	3	4	1, 3, 4
vanil.	3	4	1, 3, 4
bufo	3	3	1, 3, 4
mez.	3	3	1, 2, 3
spong.	3	3	1, 2, 4









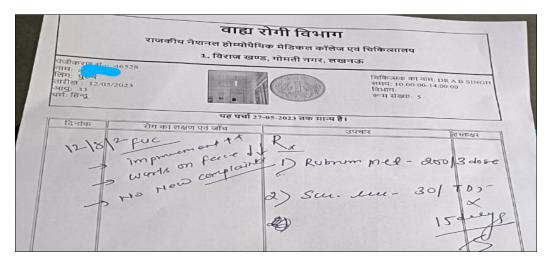


Table 2: Follow-up

Date	Complaints	Prescription
28/12/23	Dramatura ajagulatian, sayara aligaasthanasnarmia	Sulphur 200 (3 dose)
26/12/23	Premature ejaculation, severe oligoasthenospermia	Placebo 30 / tds
11/01/23	Itching increased on changing cloths, perspiration	Placebo 30/ tds
1/02/23	Itching as it is but sexual complaint relief	Placebo 30/ tds
6/04/23	Improvement in sexual complaint. Size of Warts on face decreased	Placebo 30/ tds
12/05/23	Overall improvement. Warts on face decrease in size. No new complain	Placebo 30/tds

With only three doses of *Sulphur 200 potency* prescribed on 28 dec 22, not only his sexual problem has improved but also associated complain of warts on face has improved which even patient forgot to tell in the case taking.

The above case show, the power of single medicine and individualization in homoeopathy. In aphorism 273 Hahnemann sir has written that in no case under treatment, it is permissible to administer to a patient more than one single, simple medicinal substance at a time [7].

Hence with the help of homoeopathy male reproductive diseases can be cured easily

In homoeopathy we recognize the fact that no two cases or patients even suffering from the same disease, are exactly alike but some homoeopathic medicines are found to be commonly indicated in various male reproductive disease. These homoeopathic medicines and their indications are as follows-

Table 3: Homoeopathic Medicine for Male Reproductive Disorder*

Argentum nitricum	When coition is attempted, erection fails. Impotence. Sexual desire absent.
Gelsemium sempervirens	Genitals are cold and relaxed. Spermatorrhea without erection
Phosphoricum acidum	Indifferent and apathetic. Parts become relaxed during coition. Nocturnal emission and emission at stool.
Aswagandha	Impotence, sexual debility, spermatorrhoea and premature ejaculations.
Damiana	Spermatorrhoea in weak, exhausted subjects.
Salix nigra	Male and female sexual complains. Testicles movement is painful. Spermatorrhea after masturbation.
Bufo	Epilepsy caused by excessive masturbation. Involuntary emissions and impotency.
Avena sativa	Mental depression and physical exhaustion. Excessive indulgence in sexual intercourse. Enlarged prostate gland.
Caladium seguinum	No emission and no orgasm during embrace. Impotency. Male reproductive organs appear larger, puffed and relaxed. Cold perspiration present on them.
Selenium metallicum	Increased desire with the decreased ability. On attempting coition, penis relaxes. Semen dribbles during sleep. Semen is thin and odorless. Loss of sexual power with lascivious fancies.
Digitalis	Dropsical swelling of the genitals. Hydrocele, scrotum enlarged and appear like a bladder. Nocturnal emission, with the great weakness of genitals after an embrace.
Nux vomica	Easily excited. Bad effects of sexual excess. Constrictive pain in testicles.
Agnus castus	Scanty emission with cold, swollen hard and painful testicles. Desire is gone. Impotency
Lycopodium clavatum	Premature emission. Impotency. No erectile power. Condylomas on genitals. Enlarged prostate.
Zincum metallicum	Seminal emissions associated with the hypochondriasis. Drawing up of the testicles. Testicles draw in up to the spermatic cord.
Yohimbinum	Neurasthenic impotence. Erection is long lasting and strong. It excites the sexual organ.
Rhododendron chrysanthum	Testicular swelling worse left side. Testicles are painful and are drawn upward. Hydrocele
Silicea	Elephantiasis of scrotum. Hydrocele. Nocturnal emissions

^{*}Recommended from Boericke's New Manual of Homoeopathic Materia Medica with Repertory by William Boericke. These remedies are just symptomatic; every prescription must be followed with an individual approach

Several other medicines like *Chimaphila umbellate*, *Conium maculatum*, *Baryta Carb*, *Sabal serrulata*, *Hydrangea arborescens*, *Iodium*, *Kalium hydriodicum* are found to be effective in disease affecting prostate gland ^[8].

Homoeopathic medicines commonly prescribed for spermatorrhoea are *Avena sativa, Baryta carb, Caladium seguinum, Damiana, Ginseng, Kalium bromatum, Kalium carbonicum, Kalium phosphoricum, Natrum muriaticum, Onosmodium virginianum, Thymolum, Zincum picricum* [8].

Some Rubrics from "A Concise Repertory of Homoeopathic Medicines" by Dr. SR Pathak for Male Reproductive Disease

Erection (of penis): Cantharis; Graphites; Mercurius; Natrum carb, Natrum mur; Nux vomica; Phosphorus; Picric acid; Platina; Pulsatila; Thuja [9]

Erection

Coition, after: Sepia.

Coughing, when: Cannabis indica; Cantharis.

Dysuria, after: Radium.

Emission, after: Phosphoricum acidum.

Excessive, strong, violent: Cantharis; Flouricum acidum;

Platina;

Incomplete, deficient, failing: Agnus castus; Argentum nitricum; Baryta carb; Caladium seguinum; Calcarea sulphurica; China officinalis; Conium maculatum; Graphites; Lycopodium; Medorrhinum; Nux vomica; Phosphorus; Selenium; Sepia; Sulphur; Sulphur iodatum; Tabacum.

Impotency: Caladium; Iodum; Kobaltum.

Diabetes, with: Coca; Moschus; Phosphoricum acidum.

Fright, during coition, from: Sinapis nigra.

Gonorrhoea, after: Caladium.

Imaginary: Strychninum phosphoricum. Melancholy, with+: Kali Bromatum

Nightly emissions, with+: Uranium nitricum Onanism, after: Argentum-nitricum; Graphites

Psychical: Onosmodium

Sexual excess, after: Arnica montana, Graphites

Declaration of patient consent

The author certify that they have obtained patient consent. The patient has given consent for the pathological reports and clinical information to be reported in the journal.

Financial support and sponsorship: Nil

Conflicts of interest: None declared

Conclusion

In Homoeopathy we treat man in disease not disease in man. Homoeopathy is based on "Similia Similibus Curentur". A remedy having similar effect on healthy human being is finally employed as the homoeopathic therapeutic agent based on law of similia. In Homoeopathy, the root cause of the disease is treated. Along with the chief complain, it addresses emotional concern like stress & anxiety. It is safe for all age groups and it is cost effective. It is the natural, safe & effective system of medicine. Along with Homoeopathy treatment, proper diet and regimen, maintenance of personal hygiene with regular exercise in the open air and meditation should be followed.

Homoeopathy has cured many cases of male reproductive disease with no side effects. Homoeopathic treatment is popular for curing surgical cases of BPH, hydrocele and varicocele. Many couples got cured of infertility with homoeopathy. It has positive results even in unexplained type of infertility. Since male reproductive diseases are effectively treated with homoeopathy. It's the right way to treat such diseases.

References

- 1. Sengupta P, Chaudhuri P, Bhattacharya K. Male reproductive health and yoga. Int J Yoga. 2013;6:87-95.
- 2. Cryptorchidism: Prospective study of 7500 consecutive male births 1984-8. John Radcliffe Hospital Cryptorchidism Study Group. Arch Dis child. 1992;67:892-9.
- Wanderas EH, Tretli S, Fossa SD. Trends in incidence of testicular cancer in Norway 1955-1992. Eur J Cancer. 1995;31A:2044-8.
- 4. Shaw Howkins, Shaw Bourne. Shaw's textbook of gynaecology. 17th Edition. Elsevier.
- Hahnemann S. The Chronic Diseases their peculiar nature and their Homoeopathic Cure. Rearranged and Augmented Edition. New Delhi: Bjain; c2005 p. 76.
- 6. Hahnemann S. Organon of Medicine.5thand 6th edition. New Delhi: B Jain Publishers; 2011\$80.
- 7. Schroyens F. Synthesis Repertorium Homoeopathicum Syntheticum (Edition 9.1).
- 8. Hahnemann S. Organon of Medicine.5th and 6th edition. New Delhi: B Jain Publishers; c2011. p. \$273.
- 9. Boericke W. Pocket Manual of Homoeopathic Materia Medica and Repertory. B Jain Publishers. 9th Edition, India; c2012.
- 10. Phatak SR. A Concise Repertory of Homoeopathic Medicines. B Jain Publishers. 4th Edition, India; c2005.

How to Cite This Article

Yadav D, Pandey N, Yadav S. Treating male reproductive disease with homoeopathy. International Journal of Homoeopathic Sciences. 2023;7(2):363-369.

Creative Commons (CC) License

This is an open access journal, and articles are distributed under the terms of the Creative Commons Attribution-Non Commercial-Share Alike 4.0 International (CC BY-NC-SA 4.0) License, which allows others to remix, tweak, and build upon the work non-commercially, as long as appropriate credit is given and the new creations are licensed under the identical terms.